US Department of Justice's (DOJ) Office of Justice Programs (OJP) Grants Management Using Process Libraries and Electronic Handbooks



(Where Shakespeare Meets Freud)



Summary



Dr. Barry E. Jacobs barry.e.jacobs@comcast.net

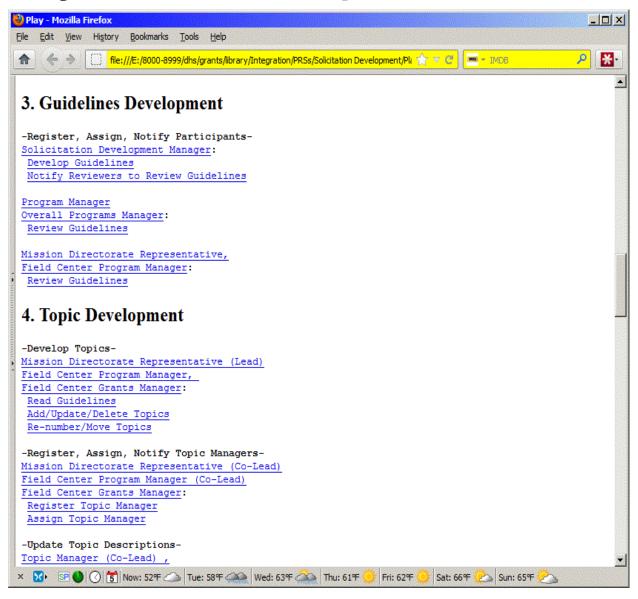
The Bottom Line:

We believe that to truly understand one's universe, one must see it thru multiple "eyes" and also have tools to "communicate" these views.

To do this, we propose editable and cost-saving process documentation "plays" for process developers and participants to help them quickly and effectively learn, integrate, test, teach, and work together.

These "plays" may be added to new or existing systems.

Plays describe subprocess execution.



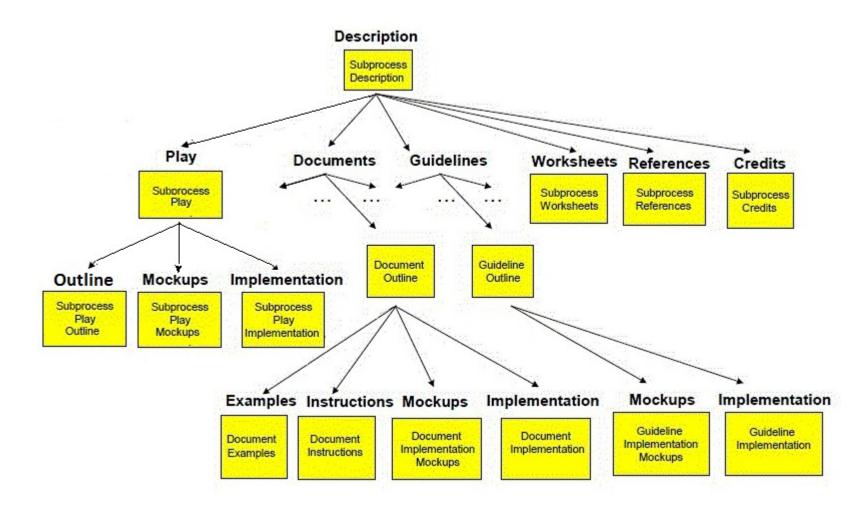
Benefits:

- Facilitates the collection of system and organizational requirements,
- Does not anger/upset people whose opinions are heard,

and

- Increases the interaction between managers, process developers, and participants.

For each subprocess, an "Integration View" is the integration or combination of other subprocess views. An "Integration View" facilitates intra- and inter-organization communication.



All the world's a stage ...

Jaques:

All the world's a stage,

And all the men and women merely players;

They have their exits and their entrances,

And one man in his time plays many parts,

His acts being seven ages.


William Shakespeare As You Like It, Act 2, Scene 7. The approach uses a modernization of the Socratic Method or Dialogue to gain consensus between Teachers, Documentors, Managers, Implementors, and Participants.



Descriptions summarize subprocesses.

🔮 Description - Mozilla Firefox	
<u>Eile E</u> dit <u>V</u> iew Hi <u>s</u> tory <u>B</u> ookmarks <u>T</u> ools <u>H</u> elp	⊖∙ି
no series and the series of th	٩
🗪 CNN 👸 New York Times 🚿 Washington Post 🧿 Comcast 📋 OOWA 🤹 NASAFCU 💑 File Hippo 🥶 Cnet 🛐 Scoreboards 🔛 TV Guide 🔞	谋 MapQuest
Google 🔄 🛃 Search 🔹 🖗 🖓 🐨 🕅 ବ 🎰 🏠 Bookmarks • 📼 • 🦄 AutoLink 🔹 📔 AutoFill • 🏑 🧠	• 🕞 Sign in 🔹
Solicitation Development	-
Table of Contents	
1. <u>Overview</u> 2. Play	
3. Documents	
4. Guidelines	
5. Others	
1. Overview	
In this subprocess, we deal with the process of developing,, reviewing, and distributing the Solicitation	
Organization: ORG	
<u>All-Files</u> . These are all the view files.	
Benefits	
2. Play	
In this subprocess, the play is divided in several parts:	•
📄 🖙 🔂 🚺 🕐 🚺 Kow: Sunny, 62 약 🤶 🛛 Tue: 78 약 🗞 Wed: 79 약 🗞 Thu: 78 약 🗞 Fri: 77 약 🇞 Sat: 83 약 🤌	Sun: 81 ºF 👌

Plays describe subprocess execution.



Documents describe subprocess data.

🕗 Description - Mozilla Firefox	_ 🗆 🗵
Eile Edit View Higtory Bookmarks Tools Help	⊖ •
thome Back Forward Stop Image And St	۹
🗪 CNN 🔞 New York Times 🕐 Washington Post 🧲 Comcast 📄 OOWA 🤹 NASAFCU 🔞 File Hippo 🥯 Cnet 🔄 Scoreboards 🔛 TV Guide	e 🐳 MapQuest
Google 🔄 🛃 Search 🛛 🖗 🤹 🧭 ។ 🕅 ។ 🏦 🏠 Bookmarks។ 📼 ។ 🚳 AutoLink 🔹 🔚 AutoFill 🔹 🏑 🔍	💧 🔹 🗍 Sign in 🕞
	_
3. Documents	
In this subprocess, we have the following document types:	
Registrations. These are used to represent user Registrations.	
Guidelines. These are used to represent Solicitation Development Guidelines.	
Topics. These are used to represent Solicitation Topics.	
Front-End. These are used to represent Solicitation Front-Ends.	
Pre-Solicitation. These are used to represent Pre-Solicitations.	
Pre-Solicitation Reviews and Approvals. These are used to represent Pre-Solicitation Reviews and Approvals.	
Pre-Solicitation Public Comments. These are used to represent Pre-Solicitation Public Comments.	
Solicitation. These are used to represent Solicitations.	
Solicitation Reviews and Approvals. These are used to represent Solicitation Reviews and Approvals.	
Outreach Records. These are used to represent Outreach Records.	
·	
4. Guidelines	
In this subprocess, we have the following Guidelines:	
Solicitation Development Manager. This is the manager of the Solicitation Development subprocess.	
Program Manager. This is the manager of the Program.	
Mission Directorate Representative. This is the Mission Directorate Representative of the Program.	
Field Center Program Manager. This is the Field Center Program Manager of the Program.	
Field Center Advisor-Technology Manager. This is the Field Center Advisor-Technology Manager of the Program.	-
Lead Tonic Manager This is the Lead Tonic Manager of the Drogram	🖳 Sun: 81 약 🕴
	~ ~

Guidelines describe user subprocesses.

🕹 Description - Mozilla Firefox	
Eile Edit View History Bookmarks Tools Help	⊖∙ି
nome Back Forward Reload Stop Imp http://ehbs.org/ojp/library/Integration/PRSs/Solicitation Development/Descri 🏠 🚺 🔹 IMDB	٩
🗪 CNN 🖉 New York Times 🕐 Washington Post 🧿 Comcast 📋 OOWA 🤹 NASAFCU 🚳 File Hippo 🥶 Cnet 되 Scoreboards 🔛 TV Guide	🐳 MapQuest
Google 🔄 🛃 Search 🛛 🖗 👘 🛪 🖾 ។ 🏦 🏠 Bookmarks ፣ 🗔 ។ 🚳 AutoLink 🔹 🔚 AutoFill 🔹 🏑 🔌	🔹 🕘 Sign in 🔹
Outreach Records. These are used to represent Outreach Records.	
 4. Guidelines In this subprocess, we have the following Guidelines: <u>Solicitation Development Manager</u>. This is the manager of the Solicitation Development subprocess. Program Manager. This is the manager of the Program. Mission Directorate Representative. This is the Mission Directorate Representative of the Program. <u>Field Center Program Manager</u>. This is the Field Center Program Manager of the Program. <u>Field Center Advisor-Technology Manager</u>. This is the Field Center Advisor-Technology Manager of the Program. <u>Field Conter Advisor-Technology Manager</u>. This is the Field Center Advisor-Technology Manager of the Program. <u>Lead Topic Manager</u>. This is the Lead Topic Manager of the Program. <u>Participating Topic Manager</u>. This is the man Participating Topic Manager of the Program. <u>Mission Advisor</u>. This is the Mission Advisor of the Program. <u>Potential Customer Representative</u>. This is the Potential Customer Representative of the Program. <u>Procurement Manager</u>. This is the Procurement Manager of the Program. <u>Procurement Manager</u>. This is the Procurement Manager of the Program. <u>Procurement Manager</u>. This is the Procurement Manager of the Program. 	
<u>EHBs Developer</u> . This is the Developer of the EHBs. <u>Organization Manager</u> . This is the person managing the Organization.	
Overall Organizations Manager. This is the person managing the overall Organizations.	
5. Others In this subprocess, we have the following other tools:	
🖉 🐨 🚺 🔿 5 Now: Sunny, 62 °F 🤅 Tue: 78 °F 🗞 Wed: 79 °F 🗞 Thu: 78 °F 🧞 Fri: 77 °F 🧞 Sat: 83 °F 🤌	💌 🔨 Sun: 81 🗲

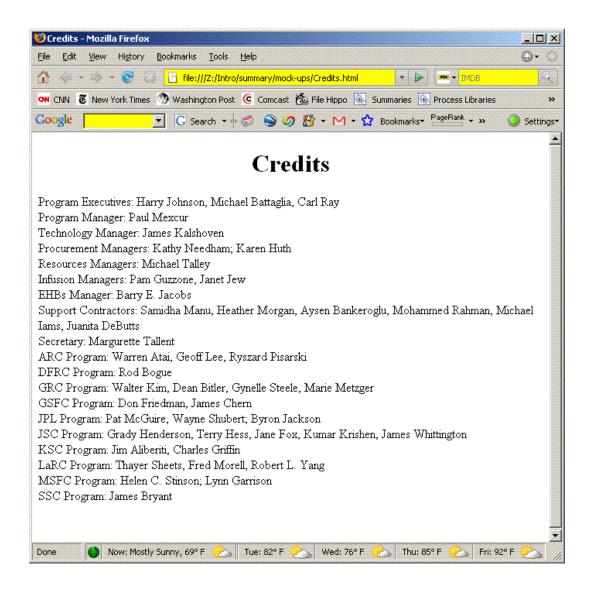
Subprocess Worksheets facilitate subprocess manager communication with process developers and participants.

orksheet - Mozilla Firefo Edit <u>V</u> iew History	ox Bookmarks <u>T</u> ools <u>H</u> elp										-
Back Forward Rela	ad Print Stop	mary/mock-ups <mark>,</mark>	/Workshee	et.htm				<mark>→ ・</mark>	IMC •	8	
ubprocess: Solicitation this subprocess, we do ganization: Division C	on Development eal with the process of developing,, re		-		s Work	sheet					
				Estimated	Actual		Documents				
Task	Purpose	Suggested Roles	Task Lead(s)	Completion Date	Completion Date	Document	Instructions and Samples	Document Lead(s)	Estimated Completion Date	Actual Completion Date	Document Location(s)
Administration	The purpose of this task is to administer Project Development .	Task Lead, Subtask Lead, Subtask Lead, Manber, Reviewer, Approval Official, Project Manager, Documents Manager	James Green	07/23/07	08/23/07	Document Library	Instructions and Samples	James Green	06/23/07	07/23/07	<u>Library:</u> NS2034
		Task Lead, Subtask Lead, Subtask Member,				Critical Design Review (CDR)Documents	Instructions and Samples	James Green	06/23/07	07/23/07	Library: NS2034
rifical Design Review (CDR)	The purpose of this task is to administer Critical Design Review (CDR)	Reviewer, Approval Official,	James Green	06/23/07	06/23/07	Draft Project Requirements Document	Instructions and Samples	James Green	06/23/07	07/23/07	Library: NS2034
		Project Manager, Documents Manager				Project Plan	Instructions and Samples	James Green	06/23/07	07/23/07	<u>Library</u> : NS2034
		1									
		Task Lead, Subtask Lead, Subtask Member,				Resource Analysis Office (RAO) Data Dump Documents Project Plan	Instructions and Samples Instructions and	James Green James	06/23/07	07/23/07	Library: NS2034 Library:

References list other related resources.

Eile Edit ⊻iew History Bookmarł	<s help<="" iools="" th=""><th></th><th></th></s>		
🟠 🧔 - 🐟 - 💽 🎯 🛅 fil	e:///E:/8000-8999/nasa/flightprojects/summary/mock-ups/References.html	TMDB	i e
🗪 CNN 👅 New York Times 🕥 Wash	nington Post 🧿 Comcast 👸 File Hippo 🔝 Summaries 🕟 Process Libraries 🗋	NASAFCU 🔄 Scoreboards 🕒 Bandwidt	:h 📄 TV Guide 🤉
Google	🔽 🕻 Search 🔹 🛷 🥢 RS 🔹 🧐 😵 🛃 • 🖂 •	• 🔂 Bookmarks• 🎴 Bookmarks• >>	🔘 Setting
	References		
	iterefences		
Program/Project On-Line Libr	ary and Resource Information Sustm (Polaris)		
NPR 7120.5D (NODIS)			
Templates:			
NPR 7123.1A (NODIS)			
Program Plan			
Program Life Cycle Diagram			
Project Plan			
Project Life Cycle Diagram			
Formulation Authorization Doc			
Program Gate Products			
Program Commitment Agreemer	<u>n</u>		
Project Gate Products			
Changes/Waivers:			
Project Categorization			
General Waivers			
Key Decision Points			
Waivers to NPR 7120.5D			
Technical Authority			
Waiver Form			

Credits acknowledge people's contributions.



Tools that can be focused on during stagesby tool.

🥹 Tools To Focus On During Stages Mozilla f	irefox			
<u>File Edit View History Bookmarks Tools Help</u>				
🟠 🗇 🔿 🔄 ehbs.org/intro/summary/stages1.htm	n		🕌 🚺 之 🖡 🔝 🖓 Google	Q 🖑 🕈 😸 🥹
	Too	ls To Focus On Duri	ıg Stages- By Tool.	9
	Tool	Process Developer	Process Participant	
	Descriptions	Learn, Integrate, Test, Teach, Work Together	Learn, Integrate Documents Using Role Guidelines/ZHBs, Test, Teach, Work Together	
	Plays	Learn, Integrate, Test, Tesck, Work Together	Learn, Integrate Documents Using Role Guidelines/ZHBs, Test, Tesch, Work Together	
-	Documents	Learn, Integrate, Test, Tesch, Work Together	Learn, Integrate Document: Using Role Guidelines/ZHBs, Test, Tesch, Work Together	
	Role Guidelines/EHBs	Learn, Integrate, Test, Tesch, Work Together	Learn, Integrate Document: Using Role Guidelines/IHBs, Test, Tesch, Work Together	
	Subprocess Worksheets	Learn, Integrate, Test, Tesck, Work Together	Learn, Integrate Documents Using Role Guidelines/ZHBs, Test, Teach, Work Together	
	References	Learn, Integrate, Test, Tesch, Work Together	Learn, Integrate Documents Uning Role Guidelines/ZHBs, Test, Tesch, Work Together	
	Credits	Learn, Integrate, Test, Teach, Work Together	Learn, Integrate Documents Using Role Guidelines/ZHBs, Test, Tesch, Work Together	

Tools that can be focused on during stagesby stage.

dit <u>Vi</u> ew Hi <u>s</u> tory <u>B</u> ookmarks <u>T</u> ools (b ehbs.org/intro/summary/stage)			🏟 🗣 🛛 🔀 🖓 Google	Q 🖗 🕫
		Tools To Focus On Dur	ing Stages- By Stage.	
	Stage	Process Developer	Process Participant	
	Learn	Descriptions, Plays, Documents, Role Guidelines/EHBs, Subprocess Worksheets, References, and Credits.	Descriptions, Plays, Documents, Role Guidelines/EHBs, Subprocess Worksheets, References, and Credits.	
	Integrate	Descriptions, Plays, Documents, Role Guidelines/EHBs, Subprocess Worksheets, References, and Credits.	Documents Using Role Guidelines/EHBs.	
	Test	Descriptions, Plays, Documents, Role Guidelines/EHBs, Subprocess Worksheets, References, and Credits.	Descriptions, Plays, Documents, Role Guidelines/EHBs, Subprocess Worksheets, References, and Credits.	
	Teach	Descriptions, Plays, Documents, Role Guidelines/EHBs, Subprocess Worksheets, References, and Credits.	Descriptions, Plays, Documents, Role Guidelines/EHBs, Subprocess Worksheets, References, and Credits.	
	Work Together	Descriptions, Plays, Documents, Role Guidelines/EHBs, Subprocess Worksheets, References, and Credits.	Descriptions, Plays, Documents, Role Guidelines/EHBs, Subprocess Worksheets, References, and Credits.	

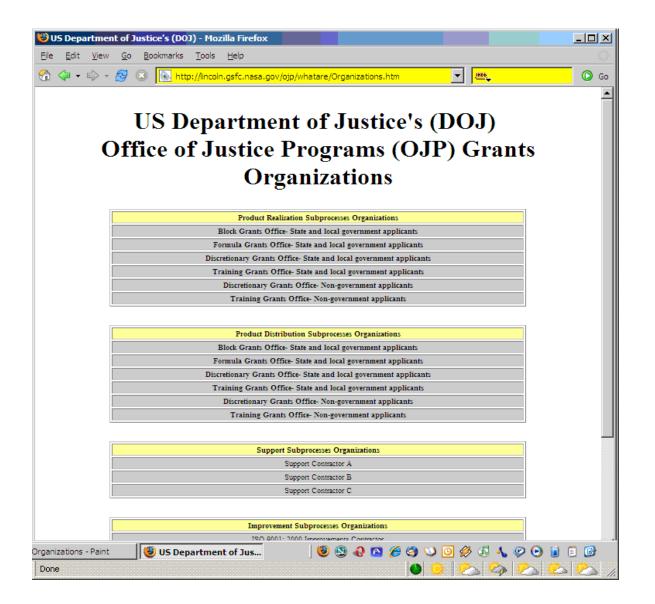
Outline of Presentation:

-The Bottom Line--Objectives--Solution--Where Shakespeare Meets Freud--Some Applications--Things Supported--Examples--Final Thoughts-

Objective: Develop Internet-based tools to support the paperless documentation and management of complex distributed processes.

ubprocesses - Mo		ks <u>T</u> ools <u>H</u> elp							<u>_</u> _
Edit <u>V</u> iew Hi									@+
e Back Forward	Reload Sto		l <mark>n.gsfc.nasa.go</mark> v/	/ojp/whatare/p	rocess.htm	<u>ح</u>	2 1 · [😂 • Webster	
			<u>(</u>	<u>Grants</u>					
			Product Rea	alization Subj	processes				
Integrated Problems- Solutions Database	Planning Grants	Solicitation Development	Submission	Review & Selection	Negotiation & Award	& Adminis	tration	Closeout	Post- loseout
		(Potential Cus	tomers: State an	d Local Law I	Enforcement Org	ganizations)			
			Product Dis	tribution Sub	processes				
Integrated Probl	ems- Plan	- in - Distall	ution Facility	D 11	Problem			Post-Agree	
Solutions Datab			ion Development	Problem Submission		Agreement Administration	Agreement Closeout	Closeou	
		(Potential Cus	tomers: State an	d Local Law]	Enforcement Org	zanizations)			
ī									
		Computer Comp		ort Subproces		Small			
	Survey Management De	Systems evelopment and Evolution System Operat and Net	ions work		Facilities Management S	Security (Mac and PC) Suppor	Visualiza	ations	
-									
			<u> </u>	ment Subproc	C)0/I	_			
		ISO	9001: 2000 C	MMI- Staged	Continuous	<u> </u>			
			C	C 1]		
			Organiz	non Subproces					
	Su	anization bprocess rmulation Impleme	ocess Subpro	ocess omer Eval	nization process uation Upda	ocess Subproc	ess		

Organizations provide different views of the subprocesses, some of which may be proprietary.



Organizations execute the eight "Play Development" stages.


1) summarizing (descriptions),

- 2) playwriting (outlines),
- 3) staging (mockups),
- 4) dress rehearsal (implementations),
- 5) performance (implementations),
- 6) evaluations (implementations),
- 7) revisions (outlines, mockups, implementations),

and

8) closing.

People in organizations provide different views of the subprocesses



Subprocess Documentor's View

Subprocess Teacher's, Manager's, Implementor's and Participant's Views

Organizations generate Subprocess Life-Cycle* Views

- Organization subprocess teachers want to quickly learn, integrate, test, and teach their own views of their subprocesses. (Critical)
- Organization subprocess documentors want to quickly learn, integrate, test, and teach their own views of their subprocesses. (Critical)
- Organization subprocess managers want to quickly learn, integrate, test, and teach their own views of their subprocesses. (Critical)
- Organization subprocess implementors want to quickly learn, integrate, test, and teach their own views of their subprocesses. (Critical)
- Organization subprocess participants want to quickly learn, integrate, and perform tasks that are part of their views. (Critical)
- Organization subprocess managers want to quickly monitor execution of tasks that are part of their views.
- Organization subprocess teachers, documentors, managers, implementors, and participants want to quickly improve, test, and teach their subprocesses.
- Organization subprocess teachers, documentors, managers, implementors, and participants want to quickly improve, test, and teach using other organization's views.
- Organization subprocess teachers, documentors, managers, implementors, and participants become hurt/angry when their views are not supported.
- Organization subprocess implementors want to quickly update, test, and teach tools that help facilitate execution of their subprocesses.
- Organization subprocess teachers, documentors, managers, implementors, and participants want to quickly leave when their views continue not to be supported.

* Also, called the "Universal Subprocess".

The "Game of Telephone" Syndrome: Where People Pass-On Only Parts of the "Message"

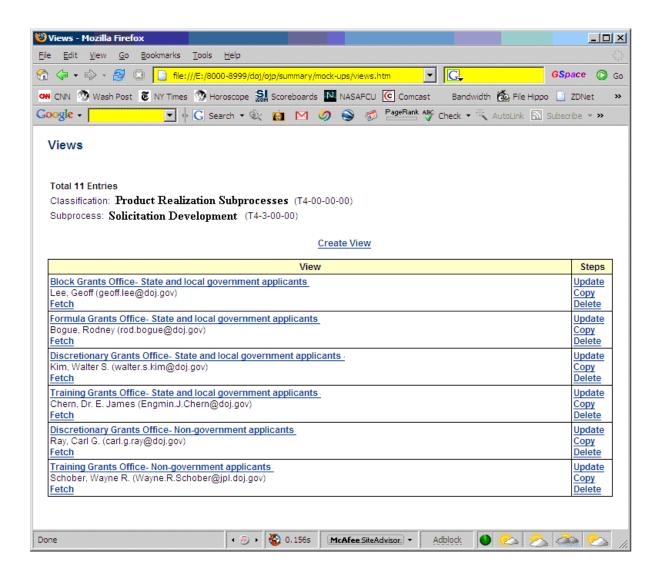




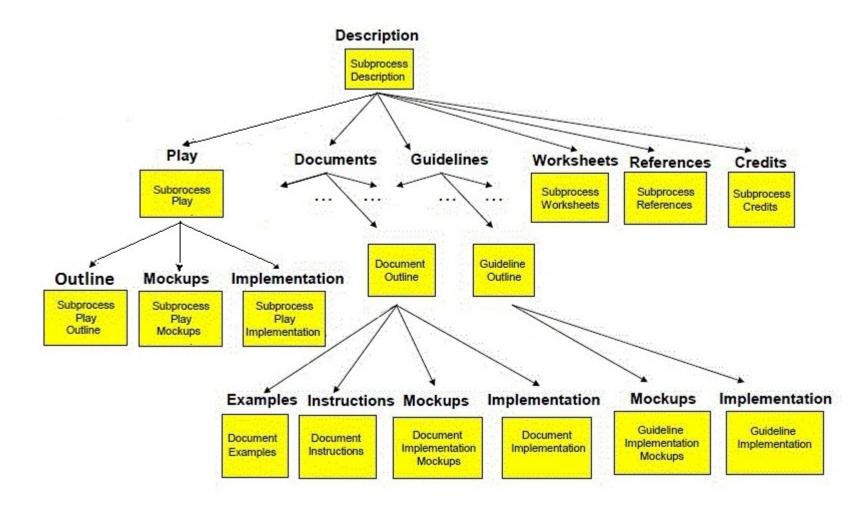
Overview of how editable and cost-saving process documentation tools can solve problems.

Problem	Solution
Develop Internet-based tools to support the paperless documentation and management of complex distributed processes.	Editable process documentation tools can be tailored to each subprocess.
Organizations provide different views of the subprocesses.	Editable process documentation tools can be tailored to reflect different organization's views of the subprocess.
Organizations execute the eight "play development" stages.	Editable process documentation tools can be tailored to reflect the eight "play development" stages.
People in organizations provide different views of the subprocesses.	Editable process documentation tools can be tailored to communicate different people's views of the subprocess.
Organizations generate Subprocess Life-Cycle Views.	Editable process documentation tools can be tailored to reflect different Life-Cycle views of the subprocess.
The "Game of Telephone" Syndrome: Where People Pass-On Only Parts of the "Message".	Editable process documentation tools can be tailored to layer below different people's views of the subprocess.

Solution: Process Libraries maintain organization's views of the subprocesses.



Our basic approach is to wrap organization's subprocesses in a common envelope containing "communication vehicles" that facilitate intra- and inter-organization communication.



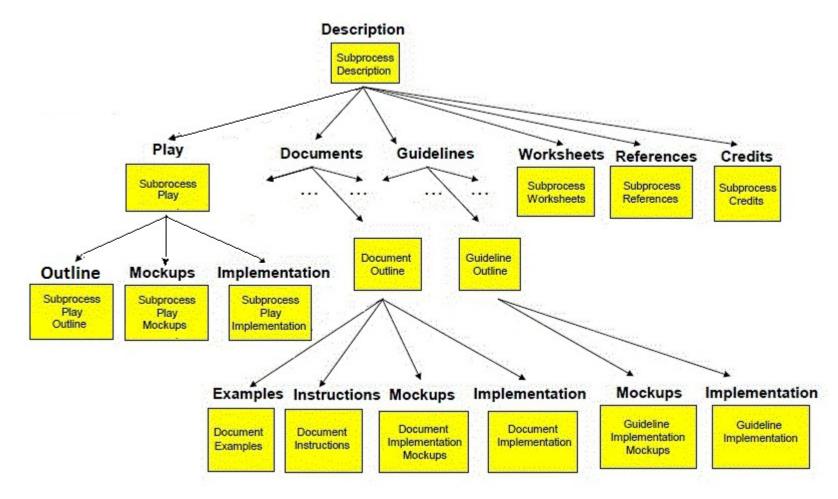
Tools that can be focused on during stagesby tool.

🥹 Tools To Focus On During Stages Mozilla f	irefox			
<u>File Edit View History Bookmarks Tools Help</u>				
🟠 🗇 🔿 🔄 ehbs.org/intro/summary/stages1.htm	n		🕌 🚺 之 🖡 🔝 🖓 Google	Q 🖑 🕈 😸 🥹
	Too	ls To Focus On Duri	ıg Stages- By Tool.	9
	Tool	Process Developer	Process Participant	
	Descriptions	Learn, Integrate, Test, Teach, Work Together	Learn, Integrate Documents Using Role Guidelines/ZHBs, Test, Teach, Work Together	
	Plays	Learn, Integrate, Test, Tesck, Work Together	Learn, Integrate Documents Using Role Guidelines/ZHBs, Test, Tesch, Work Together	
-	Documents	Learn, Integrate, Test, Tesch, Work Together	Learn, Integrate Document: Using Role Guidelines/ZHBs, Test, Tesch, Work Together	
	Role Guidelines/EHBs	Learn, Integrate, Test, Tesch, Work Together	Learn, Integrate Document: Using Role Guidelines/IHBs, Test, Tesch, Work Together	
	Subprocess Worksheets	Learn, Integrate, Test, Tesck, Work Together	Learn, Integrate Documents Using Role Guidelines/ZHBs, Test, Teach, Work Together	
	References	Learn, Integrate, Test, Tesch, Work Together	Learn, Integrate Documents Uning Role Guidelines/ZHBs, Test, Tesch, Work Together	
	Credits	Learn, Integrate, Test, Teach, Work Together	Learn, Integrate Documents Using Role Guidelines/ZHBs, Test, Tesch, Work Together	

Tools that can be focused on during stagesby stage.


dit <u>Vi</u> ew Hi <u>s</u> tory <u>B</u> ookmarks <u>T</u> ools (b ehbs.org/intro/summary/stage)			🏟 🗣 🛛 🔀 🖓 Google	Q 🖗 🕫
		Tools To Focus On Dur	ing Stages- By Stage.	
	Stage	Process Developer	Process Participant	
	Learn	Descriptions, Plays, Documents, Role Guidelines/EHBs, Subprocess Worksheets, References, and Credits.	Descriptions, Plays, Documents, Role Guidelines/EHBs, Subprocess Worksheets, References, and Credits.	
	Integrate	Descriptions, Plays, Documents, Role Guidelines/EHBs, Subprocess Worksheets, References, and Credits.	Documents Using Role Guidelines/EHBs.	
	Test	Descriptions, Plays, Documents, Role Guidelines/EHBs, Subprocess Worksheets, References, and Credits.	Descriptions, Plays, Documents, Role Guidelines/EHBs, Subprocess Worksheets, References, and Credits.	
	Teach	Descriptions, Plays, Documents, Role Guidelines/EHBs, Subprocess Worksheets, References, and Credits.	Descriptions, Plays, Documents, Role Guidelines/EHBs, Subprocess Worksheets, References, and Credits.	
	Work Together	Descriptions, Plays, Documents, Role Guidelines/EHBs, Subprocess Worksheets, References, and Credits.	Descriptions, Plays, Documents, Role Guidelines/EHBs, Subprocess Worksheets, References, and Credits.	

For each subprocess, an "Integration View" is the integration or combination of other subprocess views. An "Integration View" facilitates intra- and inter-organization communication.





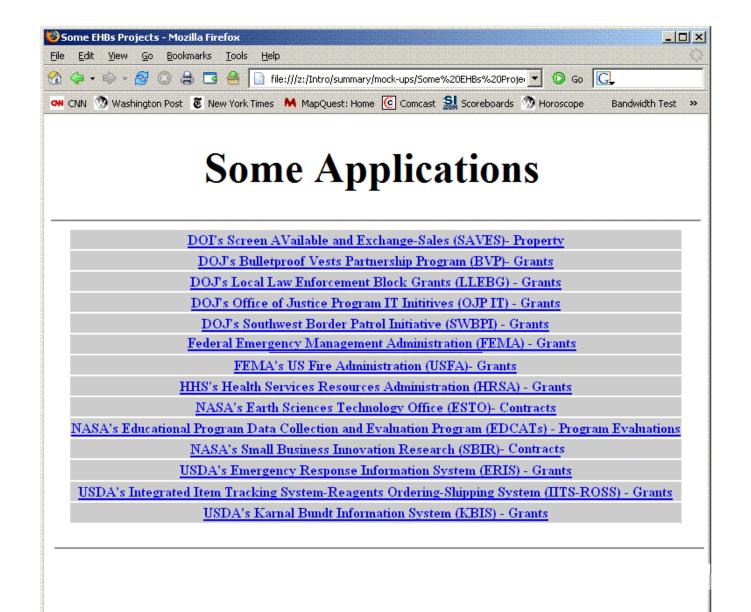
Process Libraries (PLs) and Electronic Handbooks (EHBs) are where Shakespeare meets Freud.



- In Process Libraries (PLs), subprocesses are represented as "plays" where "actors" communicate thru the Internet. Each organization puts on its own "productions". For each role, Electronic Handbooks (EHBs) (also called Guidelines) guide "actors" thru their parts. Managers are "directors" using Worksheets as learning/management tools. Documentors serve as "playwrights". [Shakespearean]
- Organizations are represented as "families" having "multiple personalities". Subprocess "plays" and its "components" provide communication vehicles between members of the same family, different families, and families from different subprocesses. Documentors also serve as "family therapists". [Freudian]

The approach uses a modernization of the Socratic Method or Dialogue to gain consensus between Teachers, Documentors, Managers, Implementors, and Participants.





Subprocess Life-Cycle Views that are supported.

- Organization subprocess teachers want to quickly learn, integrate, test, and teach their own views of their subprocesses. (Critical) Organization subprocess teachers copy relevant organization subprocess Plays/Documents/Guidelines/Worksheets.
- Organization subprocess documentors want to quickly learn, integrate, test, and teach their own views of their subprocesses. (Critical) Organization subprocess documentors copy relevant organization subprocess Plays/Documents/Guidelines/Worksheets in the Process Library and then learn, integrate, test, and teach their new organization subprocess Plays/Documents/Guidelines/Worksheets.
- Organization subprocess managers want to quickly learn, integrate, test, and teach their own views of their subprocesses. (Critical) Organization subprocess managers copy relevant organization subprocess Plays/Documents/Guidelines/Worksheets in the Process Library and then learn, integrate, test, and teach their new organization subprocess Plays/Documents/Guidelines/Worksheets.
- Organization subprocess implementors want to quickly learn, integrate, test, and teach their own views of their subprocesses. (Critical) Organization subprocess implementors copy relevant
 organization subprocess Plays/Documents/Guidelines/Worksheets in the Process Library and then learn, integrate, test, and teach their new organization subprocess Plays/Documents/Guidelines/Worksheets.
- Organization subprocess participants want to quickly learn, integrate, and perform tasks that are part of their views. (Critical) Organization subprocess participants study the steps of their organization subprocess view Guidelines.
- Organization subprocess managers want to quickly monitor execution of tasks that are part of their views. Organization subprocess managers monitor the execution of tasks using their organization subprocess Plays/Documents/Guidelines/Worksheets.
- Organization subprocess teachers, documentors, managers, implementors, and participants want to quickly update, test and teach their subprocesses. Organization subprocess teachers, documentors, managers, implementors, and participants update, test, and teach their organization subprocess Plays/Documents/Guidelines/Worksheets.
- Organization subprocess teachers, documentors, managers, implementors, and participants want to quickly update, test, and teach using other organization's views. Organization subprocess teachers, documentors, managers, implementors, and participants update, test, and teach using other relevant organization subprocess Plays/Documents/Guidelines/Worksheets in the Process Library.
- Organization subprocess teachers, documentors, managers, implementors, and participants become hurt/angry when their views are not supported. Organization subprocess teachers, documentors, managers, implementors, and participants update, test, and teach their organization subprocess Plays/Documents/Guidelines/Worksheets.
- Organization subprocess implementors want to quickly update, test and teach tools that help facilitate execution of their subprocesses. Organization subprocess implementors update, test, and teach tools using requirements from Plays/Documents/Guidelines/Worksheets in the Process Library.
- Organization subprocess teachers, documentors, managers, implementors, and participants want to quickly leave when their views continue not to be supported. Organization subprocess teachers, documentors, managers, implementors, and participants archive their organization subprocess Plays/Documents/Guidelines/Worksheets.
- The Key Human Factor Issue: Communication Within and Across Organizations. Organization subprocess Plays/Documents/Guidelines/Worksheets in Process Libraries facilitate intra- and interorganization communication.

Basic People Principles that are supported.

- •Subprocesses determine tools. The approach supports people doing their jobs as they see it. Forcing additional tools on people only adds more burdens to their jobs and they will likely ignore them. Additional requirements should be integrated into existing subprocesses.
- •Everyone's subprocesses should be supported as best as possible. The approach supports people seeing their jobs differently. This is often a good thing for subprocess improvement.
- •Tools are role-based so that data is collected during subprocess execution. As people partake in the subprocesses, the approach supports data entry in the system. If data collection is done after the fact, the quality of the data generally suffers.
- •Tools are people-based so that users require minimal training. The approach helps people to determine which steps to use. For each of the substeps (i.e., forms and documents), the approach should have clear templates, instructions, and samples.
- •Tools are web-based so that all users can easily partake. The web-based approach supports the reduced need to install special software on user's computers. This is especially important in the case where the number of participants is large.
- •Everyone helps build the tools. The approach supports joint ownership in the subprocesses and the underlying systems which is crucial for overall acceptance.

Subprocess/Play Developments that are supported.

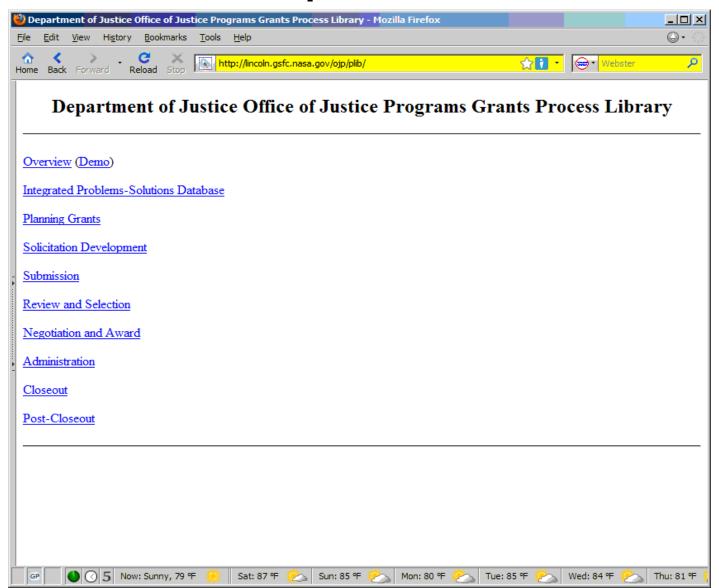
- •Presentation & Paper/Marketing. The approach supports presentation & paper/marketing using the contents of Descriptions, Plays, Documents, Guidelines, Worksheets, Contacts, References, and Credits.
- •Worksheet/Outlining. The approach supports worksheet/outlining using the drafting of Descriptions, Plays, Documents, Guidelines, Worksheets, Contacts, References, and Credits.
- •**Temporal Flow/Playwriting.** The approach supports temporal flow/playwriting using the drafting of Descriptions, Plays, Documents, Guidelines, Worksheets, Contacts, References, and Credits.
- •Examples/Rehearsal. The approach supports examples/rehearsals using the mockups of Descriptions, Plays, Documents, Guidelines, Worksheets, Contacts, References, and Credits.
- •Implementation/Staging. The approach supports implementation/staging using the building of Descriptions, Plays, Documents, Guidelines, Worksheets, Contacts, References, and Credits.
- •Utilization/Performance. The approach supports users utilization/performance using execution of Descriptions, Plays, Documents, Guidelines, Worksheets, Contacts, References, and Credits.
- •**Revision/New Production.** The approach supports revision/new production using updates of the Descriptions, Plays, Documents, Guidelines, Worksheets, Contacts, References, and Credits.
- •Closeout/End Production. The approach supports closeout/ end performance using storage of the Descriptions, Plays, Documents, Guidelines, Worksheets, Contacts, References, and Credits.

Process Library Operations that are supported.

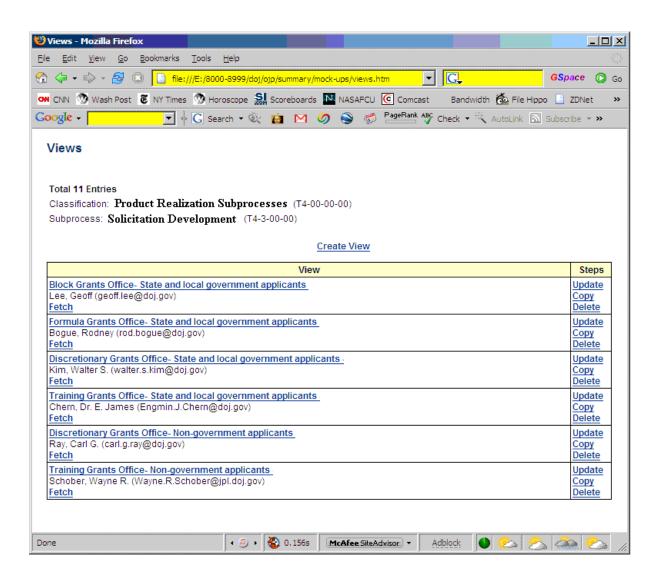
- **Organization Subprocess Formulation.** The approach supports the introduction of new organizations and their subprocesses into the library.
- **Organization Subprocess Implementation.** The approach supports implementation of common tools for organizations in the library.
- **Organization Subprocess Customer Support.** The approach supports user requests for the library.
- **Organization Subprocess Evaluation.** The approach supports organization subprocess evaluations.
- **Organization Subprocess Update.** The approach supports the updating of organizations and their subprocesses in the library.
- **Organization Subprocess Closeout.** The approach supports the closeouts of organizations and their subprocesses from the library.

Examples

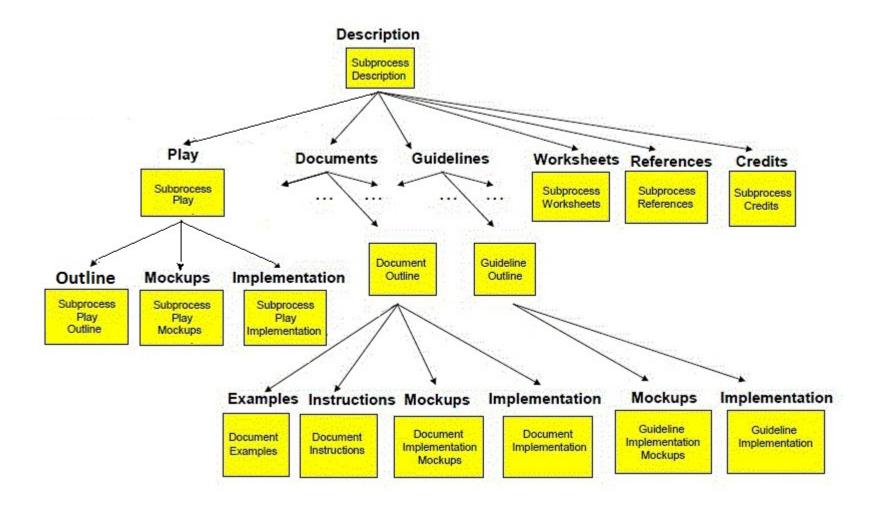
Process Libraries are organized by subprocesses.



View Tools show how organizations view their subprocesses.




Subprocess View Tools contain the envelope of related files.



Descriptions summarize subprocesses.

🔮 Description - Mozilla Firefox	
<u>Eile E</u> dit <u>V</u> iew Hi <u>s</u> tory <u>B</u> ookmarks <u>T</u> ools <u>H</u> elp	⊖∙ି
no series and the series of th	٩
🗪 CNN 👸 New York Times 🚿 Washington Post 🧿 Comcast 📋 OOWA 🤹 NASAFCU 💑 File Hippo 🥶 Cnet 🛐 Scoreboards 🔛 TV Guide 🔞	谋 MapQuest
Google 🔄 🛃 Search 🔹 🖗 🖓 🐨 🕅 ବ 🎰 🏠 Bookmarks • 📼 • 🦄 AutoLink 🔹 📔 AutoFill • 🏑 🧠	• 🕞 Sign in 🔹
Solicitation Development	-
Table of Contents	
1. <u>Overview</u> 2. Play	
3. Documents	
4. Guidelines	
5. Others	
1. Overview	
In this subprocess, we deal with the process of developing,, reviewing, and distributing the Solicitation	
Organization: ORG	
<u>All-Files</u> . These are all the view files.	
Benefits	
2. Play	
In this subprocess, the play is divided in several parts:	•
📄 🖙 🔂 🚺 🕐 🚺 Kow: Sunny, 62 약 🤶 🛛 Tue: 78 약 🗞 Wed: 79 약 🗞 Thu: 78 약 🗞 Fri: 77 약 🇞 Sat: 83 약 🤌	Sun: 81 ºF 👌

Plays describe subprocess execution.



Documents describe subprocess data.

🕗 Description - Mozilla Firefox	_ 🗆 🗵
Eile Edit View Higtory Bookmarks Tools Help	⊖ •
thome Back Forward Stop Image And St	۹
🗪 CNN 🔞 New York Times 🕐 Washington Post 🧲 Comcast 📄 OOWA 🤹 NASAFCU 🔞 File Hippo 🥯 Cnet 🔄 Scoreboards 🔛 TV Guide	e 🐳 MapQuest
Google 🔄 🛃 Search 🛛 🖗 🤹 🧭 ។ 🕅 ។ 🏦 🏠 Bookmarks។ 📼 ។ 🚳 AutoLink 🔹 🔚 AutoFill 🔹 🏑 🔍	💧 🔹 🗍 Sign in 🕞
	_
3. Documents	
In this subprocess, we have the following document types:	
Registrations. These are used to represent user Registrations.	
Guidelines. These are used to represent Solicitation Development Guidelines.	
Topics. These are used to represent Solicitation Topics.	
Front-End. These are used to represent Solicitation Front-Ends.	
Pre-Solicitation. These are used to represent Pre-Solicitations.	
Pre-Solicitation Reviews and Approvals. These are used to represent Pre-Solicitation Reviews and Approvals.	
Pre-Solicitation Public Comments. These are used to represent Pre-Solicitation Public Comments.	
Solicitation. These are used to represent Solicitations.	
Solicitation Reviews and Approvals. These are used to represent Solicitation Reviews and Approvals.	
Outreach Records. These are used to represent Outreach Records.	
·	
4. Guidelines	
In this subprocess, we have the following Guidelines:	
Solicitation Development Manager. This is the manager of the Solicitation Development subprocess.	
Program Manager. This is the manager of the Program.	
Mission Directorate Representative. This is the Mission Directorate Representative of the Program.	
Field Center Program Manager. This is the Field Center Program Manager of the Program.	
Field Center Advisor-Technology Manager. This is the Field Center Advisor-Technology Manager of the Program.	-
Lead Tonic Manager This is the Lead Tonic Manager of the Drogram	🖳 Sun: 81 약 🕴
	~ ~

Guidelines describe user subprocesses.

🕹 Description - Mozilla Firefox	
Eile Edit View History Bookmarks Tools Help	⊖∙ି
nome Back Forward Reload Stop Imp http://ehbs.org/ojp/library/Integration/PRSs/Solicitation Development/Descri 🏠 🚺 🔹 IMDB	٩
🗪 CNN 🖉 New York Times 🕐 Washington Post 🧿 Comcast 📋 OOWA 🤹 NASAFCU 🚳 File Hippo 🥶 Cnet 되 Scoreboards 🔛 TV Guide	🐳 MapQuest
Google 🔄 🛃 Search 🛛 🖗 👘 🛪 🖾 ។ 🏦 🏠 Bookmarks ፣ 🗔 ។ 🚳 AutoLink 🔹 🔚 AutoFill 🔹 🏑 🔌	🔹 🕘 Sign in 🔹
Outreach Records. These are used to represent Outreach Records.	
 4. Guidelines In this subprocess, we have the following Guidelines: <u>Solicitation Development Manager</u>. This is the manager of the Solicitation Development subprocess. Program Manager. This is the manager of the Program. Mission Directorate Representative. This is the Mission Directorate Representative of the Program. Mission Directorate Representative. This is the Mission Directorate Representative of the Program. Field Center Program Manager. This is the Field Center Program Manager of the Program. Field Center Advisor-Technology Manager. This is the Field Center Advisor-Technology Manager of the Program. Lead Topic Manager. This is the Lead Topic Manager of the Program. Participating Topic Manager. This is the man Participating Topic Manager of the Program. Mission Advisor. This is the Mission Advisor of the Program. Potential Customer Representative. This is the Potential Customer Representative of the Program. Procurement Manager. This is the Procurement Manager of the Program. Procurement Manager. This is the Procurement Manager of the Program. 	
<u>EHBs Developer</u> . This is the Developer of the EHBs. <u>Organization Manager</u> . This is the person managing the Organization.	
Overall Organizations Manager. This is the person managing the overall Organizations.	
5. Others In this subprocess, we have the following other tools:	
🖉 🐨 🚺 🔿 5 Now: Sunny, 62 °F 🤅 Tue: 78 °F 🗞 Wed: 79 °F 🗞 Thu: 78 °F 🧞 Fri: 77 °F 🧞 Sat: 83 °F 🤌	💌 🔨 Sun: 81 🗲


Subprocess Worksheets facilitate subprocess manager communication with process developers and participants.

orksheet - Mozilla Firefo Edit <u>V</u> iew History	ox Bookmarks <u>T</u> ools <u>H</u> elp										-
Back Forward Rela	ad Print Stop	mary/mock-ups,	/Workshee	t.htm				<mark>→ ・</mark>	IMC •	8	
ubprocess: Solicitation this subprocess, we d ganization: Division C	on Development leal with the process of developing,, re		-		s Work	sheet					
	Ригрозе		Task Lead(s)	Estimated Completion Date	Actual Completion Date	Documents					
Task		Suggested Roles				Document	Instructions and Samples	Document Lead(s)	Estimated Completion Date	Actual Completion Date	Document Location(s)
Administration	The purpose of this task is to administer Project. Development .	Task Lead, Subtask Lead, Subtask Lead, Member, Reviewer, Approval Official, Project Manager, Documents Manager	James Green	07/23/07	08/23/07	Document Library	Instructions and Samples	James Green	06/23/07	07/23/07	<u>Library:</u> NS2034
		Task Lead, Subtask Lead, Subtask Member,				Critical Design Review (CDR)Documents	Instructions and Samples	James Green	06/23/07	07/23/07	<u>Library</u> : NS2034
Critical Design Review (CDR)	CDR) The purpose of this task is to administer Critical Reviewer, Design Review (CDR) Official,	Reviewer, Approval Official,	James Green	06/23/07	7 06/23/07	Draft Project Requirements Document	Instructions and Samples	James Green	06/23/07	07/23/07	Library: NS2034
1		Project Manager, Documents				Project Plan	Instructions and Samples	James Green	06/23/07	07/23/07	Library: NS2034
		Manager									
			l			Resource Analysis Office (RAO) Data Dump Documents Project Plan	Instructions and Samples	James Green James	06/23/07	07/23/07	Library: NS2034 Library:

References list other related resources.

Eile Edit ⊻iew History Bookmark	s Iools Help		
🏠 🌾 • 🐟 • 💽 🎯 🚹 file	:///E:/8000-8999/nasa/flightprojects/summary/mock-ups/References.html	TMDB	i e
🛏 CNN 🕃 New York Times 🧑 Wash	ington Post 🧿 Comcast 💑 File Hippo 💽 Summaries 💽 Process Libraries 🗋	NASAFCU 🔄 Scoreboards 🕒 Bandwidt	:h 📄 TV Guide 🤉
Google	🔽 🖸 Search 🔹 🧔 🥥 RS 🔹 🧐 🖓 😵	🕏 Bookmarks• 🎦 Bookmarks• SageRank	🔘 Setting
	References		
	i antei entes		
Program/Project On-Line Libro	ary and Resource Information Sustm (Polaris)		
NPR 7120.5D (NODIS)			
Templates:			
NPR 7123.1A (NODIS)			
Program Plan			
Program Life Cycle Diagram			
Project Plan			
Project Life Cycle Diagram			
Formulation Authorization Doc			
rogram Gate Products			
Program Commitment Agreemen	<u>L</u>		
Project Gate Products			
Changes/Waivers:			
Project Categorization			
<u>General Waivers</u>			
Key Decision Points			
Waivers to NPR 7120.5D			
Fechnical Authority			
Waiver Form			

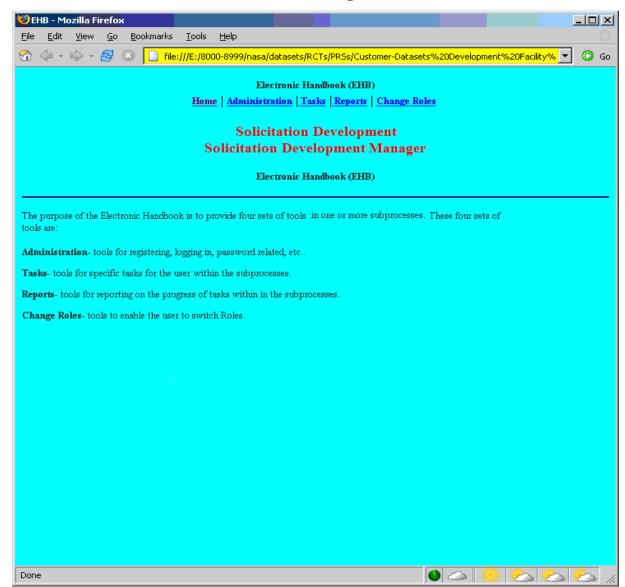
Credits acknowledge people's contributions.



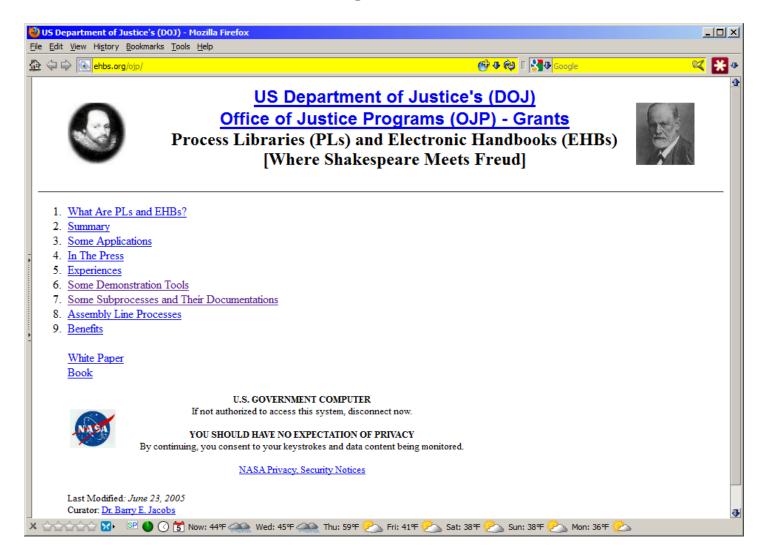
Integration Tools facilitate subprocess integration.

Fetch Integration - Mozilla Fi	refox							_ []		
e Edit <u>Vi</u> ew <u>G</u> o Bookmarl	ks Tools I	Help						1		
							GSpace	e 🕥 e		
(+ + + 🖓 🙁 🚺					- <u>C</u> ,					
CNN 💮 Wash Post 🧕 NY Ti	mes 💮 Horo	scope	Scoreboards	NASAFCU ⓒ Com	cast Ban	dwidth 🙆 File	e Hippo 🔡 ZD	Net >		
Fetch Integration										
			Read In	tegration						
Classification	Product Re	alizatio	n Subprocess	es						
Subprocess	Solicitation	n Develo	pment							
Туре	Guidelines									
Title	Subproces	s Mana	ger							
ld	T4-4-3-00									
Integration Url	Fetch									
Ordinal	33									
Date Created	03-MAY-20)5								
Date Updated	18-MAY-20)5								
			•	From Views						
Block Grants Office- State an government applicants	nd local		Date Created: 23-Jun-2005 Date Updated: 23-Jun-2005							
Fetch - (Size: 10 KB)			to opulated. 20	5000 2000						
Formula Grants Office- State	and local	Dat	te Created: 23	-Jun-2005						
government applicants		Dat	te Updated: 23	Jun-2005						
Fetch - (Size: 10 KB)	State and la	aal Dei	to Crooted: 00	lup 2005				_		
Discretionary Grants Office- government applicants	State and 10		Date Created: 23-Jun-2005 Date Updated: 23-Jun-2005							
Fetch - (Size: 10 KB)										
Training Grants Office- State and local			Date Created: 23-Jun-2005							
government applicants Fetch - (Size: 10 KB)		Dat	te Updated: 23	Jun-2005						
Discretionary Grants Office-		Dat	te Created: 23	- lun-2005						
Non-government applicants			Date Created: 23-Jun-2005 Date Updated: 23-Jun-2005							
tion goronninone approanto		Da	te opuateu. 23	-3un-2003						

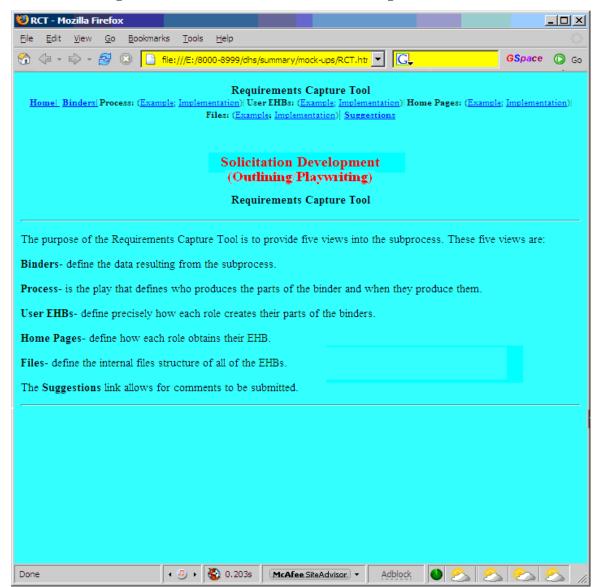
Electronic Handbooks (EHBs) facilitate the execution of subprocesses.



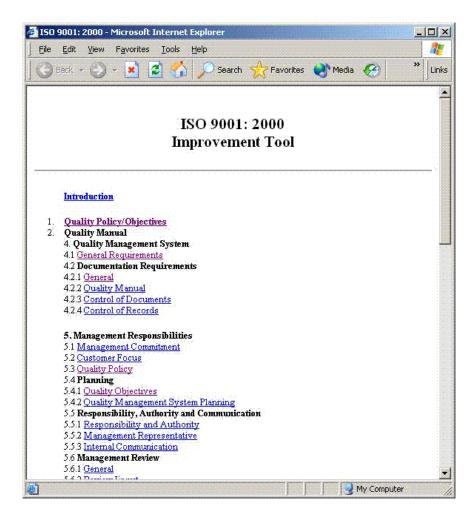
Demonstration Tools introduce the concepts to a community in their terms.



Requirements Capture Tools (RCTs) facilitate subprocess development.

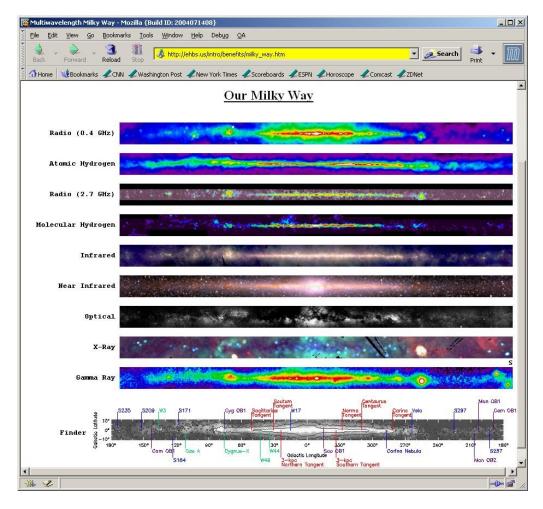


Improvement Tools facilitate subprocess improvement.



Final Thoughts

We believe that to truly understand one's universe, one must see it thru multiple "eyes" and also have tools to "communicate" these views.



All the world's a stage ...

Jaques:

All the world's a stage,

And all the men and women merely players;

They have their exits and their entrances,

And one man in his time plays many parts,

His acts being seven ages.


William Shakespeare As You Like It, Act 2, Scene 7.

Some Effects of Separation

- "Men hate each other because they fear each other;
- They fear each other because they don't know each other;
- They don't know each other because they can't communicate with each other;
- They can't communicate with each other because they are separated from each other. "

Dr. Martin Luther King Jr. September 3, 1957

Theatre of Dionysus- Athens, Greece



For More Details

